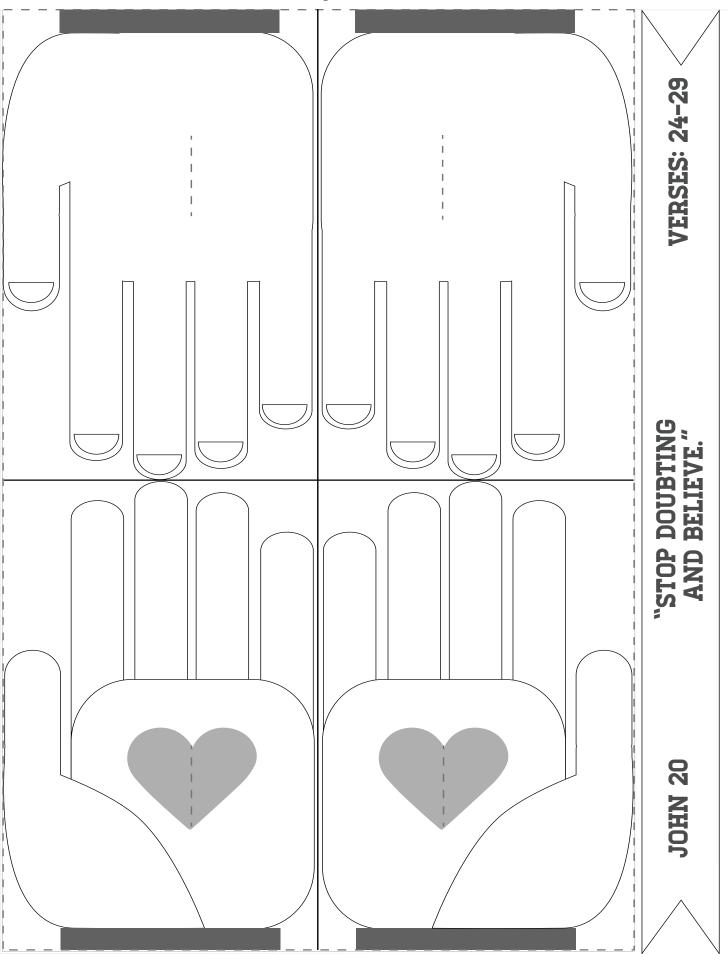
Doubting Thomas Craft




Doubting Thomas Craft

Materials: 2 pieces of coloured paper of your choice scissors glue a parent helper

Instructions:

1. Cut out the hands and banner.



2. Using the coloured sheet of paper, glue all four hands on like the photo. Make sure you line up the hands at the top with the ones on the bottom. Then fold in half both ways.



3. Take the other coloured paper and cut out two small hearts to cover the grey hearts on the hands. Cut them out and glue them to the hands.




4. Colour the banner.



5. Cut slits into the hearts and into all of the hands.



6. Pull the coloured banner through all of the slits.



7. Final product!

